We're excited to share this activity with you. If you are interested in finding more engaging, fun and interesting activities for you and your children, then check out these links to different areas of the **Twinkl Parents** website.

crafts

eriments

ZZ

earche

What is this resource and how do I use it?

Pareni

Guice

Simply print these letter formation sheets and support your child in tracing the letters, numbers and shapes. You can use pens, pencils or crayons on paper or laminate the sheets and use dry wipe pens to trace the letters, numbers and shapes instead. This can be good to make the sheets last longer! Can your child make a rainbow with their letters?




Further Activity Ideas and Suggestions


Add some of our **letter formation tracing cards** to a sensory tray or sandpit to let your child practise their letter formation further - especially good for kinaesthetic learners. Your child may be ready to learn how to write their name. Try some of our **Learning to Write My Name Activity Ideas**.

Homework Help


Parents

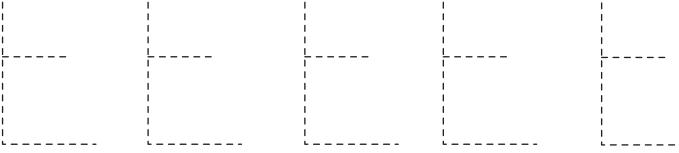


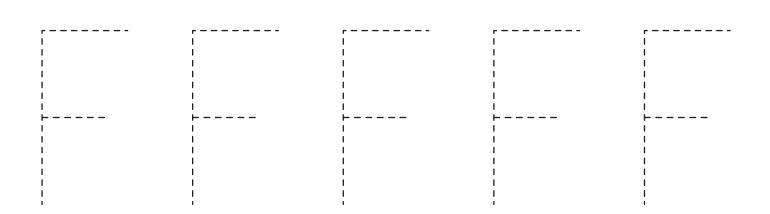


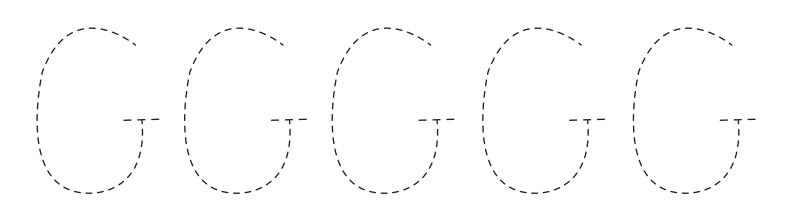


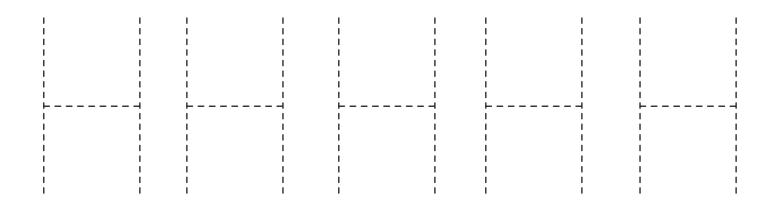

















































Number Tracing



